Long-Term High-Dose Vitamin D₃ Supplementation and Blood Pressure in Healthy Adults A Randomized Controlled Trial

Robert Scragg, Sandy Slow, Alistair W. Stewart, Lance C. Jennings, Stephen T. Chambers, Patricia C. Priest, Christopher M. Florkowski, Carlos A. Camargo Jr, David R. Murdoch

Abstract—Previous randomized controlled trials of vitamin D supplementation and blood pressure (BP) mainly have given vitamin D for short periods (<6 months) or at low doses (400 IU per day). This study aims to determine whether long-term high-dose vitamin D taken for 18 months lowers BP. Adults were recruited from a healthcare organization or university into a double-blind controlled trial and randomized to receive either vitamin D₃ 200000 IU for 2 months followed by 100000 IU monthly up to 18 months (n=161) or placebo (n=161). BP was measured at baseline, 5, and 18 months. Subjects had a mean (SD) age of 47.6 (9.7) years, 75% were women, and 94% were of European ancestry (white). Mean (SD) 25-hydroxyvitamin D₃ changed from 73 (22) nmol/L at baseline to 124 (28) nmol/L at 18 months in the vitamin D group, and from 71 (22) nmol/L to 56 (22) nmol/L in the placebo group. Mean BP was similar for the vitamin D and placebo groups at baseline (123.4/76.3 versus 122.6/75.6 mmHg; respectively). The mean change (95% confidence interval) in BP at 18 months minus baseline in the vitamin D group compared with placebo group was -0.6 (-2.8 to 1.6) mmHg for systolic (*P*=0.61) and 0.5 (-1.1, 2.2) mmHg for diastolic (*P*=0.53). Long-term vitamin D supplementation, which increased mean 25-hydroxyvitamin D₃ concentration >100 nmol/L for 18 months, had no effect on systolic or diastolic BP in predominantly white, healthy adults without severe vitamin D deficiency. Beneficial effects on BP cannot be ruled out for other populations. (*Hypertension*. 2014;64:725-730.)

Key Words: blood pressure ■ European Continental Ancestry Group ■ hypertension ■ randomized controlled trial ■ therapeutic use

Tlevated blood pressure (BP) is a major risk factor for cardiovascular disease. There is accumulating evidence from meta-analyses of cohort studies that vitamin D deficiency, as measured by low serum levels of 25-hydroxyvitamin D, 25(OH) D, predicts increased risk of all-cause mortality, cardiovascular disease, and hypertension.¹⁻³ Uncertainty remains, however, as to whether low vitamin D status is a true cause of these outcomes or simply a marker of other lifestyle variable(s), such as physical inactivity and obesity, which are the actual causes of these diverse outcomes. This scepticism was strengthened by the release of the 2011 Institute of Medicine report, which concluded that: (1) vitamin D (with calcium) is only beneficial for bone health and not for other health outcomes, such as cardiovascular disease and hypertension; and (2) the bone benefits of vitamin D supplementation occur only in people with 25(OH)D levels <50 nmol/L.4 The Institute of Medicine report supported calls for randomized controlled trials of high-dose vitamin D supplementation (eg, ≥2000 IU per day) to determine the causality of epidemiological associations between low vitamin D status and nonskeletal outcomes, such as cardiovascular disease and hypertension.

More than 20 randomized controlled trials of vitamin D supplementation and BP have been published. Most have been summarized in recent reviews and meta-analyses.⁵⁻⁹ To date, trials of vitamin D supplementation and BP have shown mixed results. One meta-analysis of 11 studies concluded that vitamin D was beneficial in people with elevated BP (defined as >140/90 mm Hg) but not in those with normal BP.⁵ Another meta-analysis of 10 trials found that vitamin D supplementation caused a nonsignificant reduction in systolic BP (-1.9 mm; 95% confidence interval, -4.2 to 0.4) but had no effect on diastolic BP.⁶ In only 6 of these studies is BP clearly identified as a primary end point.¹⁰⁻¹⁵

Most randomized controlled trials gave vitamin D for periods <1 year (most <6 months)^{10-13,16-27} and, therefore, are of limited use for addressing the efficacy of long-term vitamin D supplementation in preventing and treating hypertension. Only 7 trials of long-term (\geq 1 year) supplementation have been

Received March 2, 2014; first decision March 14, 2014; revision accepted June 12, 2014.

From the School of Population Health, University of Auckland, Auckland, New Zealand (R.S., A.W.S.); Department of Pathology, University of Otago, Christchurch, New Zealand (S.S., L.C.J., S.T.C., C.M.F., D.R.M.); Preventive and Social Medicine, University of Otago, Dunedin, New Zealand (P.C.P.); and Department of Emergency Medicine, Massachusetts General Hospital, Harvard Medical School, Boston (C.A.C.).

Correspondence to Robert Scragg, Section of Epidemiology and Biostatistics, School of Population Health, University of Auckland, Private Bag 92019, 261 Morrin Rd, Glen Innes, Auckland, New Zealand. E-mail r.scragg@auckland.ac.nz

^{© 2014} American Heart Association, Inc.

Hypertension is available at http://hyper.ahajournals.org

published, which have mostly found no BP-lowering effect from vitamin D.^{14,15,28-32} However, some of these studies have several weaknesses in their design, which include giving a vitamin D dose (400 IU per day) that is now considered too low²⁹ and small sample sizes (<200) with limited power to detect small effects (eg. decrease <5 mmHg) that would be of biological (if not clinical) significance.^{15,28,30,31} Given these limitations, we decided to study the effect of long-term (18 months) high-dose vitamin D supplementation on BP. The present study was a prespecified secondary aim in a double-blind randomized controlled trial where the primary objective was to determine if vitamin D prevents upper respiratory tract infections.³³

Methods

The Vitamin D and Acute Respiratory Infection Study (VIDARIS) was a randomized double-blind placebo-controlled trial performed in Christchurch, New Zealand (latitude 43° S) during 2010 to 2011. The primary end point was incidence and severity of upper respiratory tract infection, and full details of the study methods, aside from BP measurements, have been published.³³ The study was approved by the Upper South B Regional Ethics Committee, with all participants providing written, informed consent, and the trial was registered with the Australian Clinical Trials Register (ACTRN12609000486224).

Participants

Volunteers were recruited from staff and students of the Canterbury District Health Board (the public-funded regional healthcare organization) and the University of Otago, Christchurch. Participants were included if they were aged ≥ 18 years, were able to give written informed consent, and expected to remain resident in the Christchurch region for the study period. There was no selection based on BP status so that participants with normotension were included. They were screened and enrolled during February to April 2010 and followed up for 18 months to August to October 2011. Exclusion criteria were taking vitamin D supplements >400 IU per day; immunosuppressants or medication that affected vitamin D metabolism (thiazide diuretics, anticonvulsants); history of hypercalcemia, renal stones, sarcoidosis, kidney disorders, cirrhosis, or cancer with poor prognosis; corrected calcium at baseline >10.4 or <8.4 mg/dL; enrollment in another study; and pregnancy (current or planned during the study period). A total of 351 people were screened for eligibility, and 29 excluded, so that 322 were randomized to treatment (Figure 1).

Assignment

A total of 322 participants were randomized to receive either vitamin D_3 (cholecalciferol) or placebo tablets (Figure 1). Tishcon Corp (Westbury, NY) provided vitamin D_3 tablets containing 100000 IU and placebo tablets that were identical in appearance. The randomization process and bottling of tablets was supervised by the study biostatistician (A.W.S.) in Auckland, New Zealand, to ensure that staff in Christchurch who conducted the study (including collecting data on study outcomes) were blinded to allocation. Participants received 4 capsules after randomization and again 1 month later (200 000 IU for those in the treatment arm), and thereafter they received 2 capsules each month (100 000 IU in the treatment arm) for another 16 months. Participants ingested the tablets in the presence of research staff at baseline and monthly visits during the follow-up period.

Procedures

Baseline characteristics (eg, demographics, medical history, smoking, current medications, and supplement use) were collected at the screening interview. This included measurement of weight in light clothing (to nearest 0.1 kg) and height (to nearest 0.5 cm) and collection of a blood sample. Follow-up interviews continued monthly till the 18th month after randomization.

Blood samples were collected at 2, 6, 12, and 18 months after randomization and stored frozen at -80° C for later measurement of

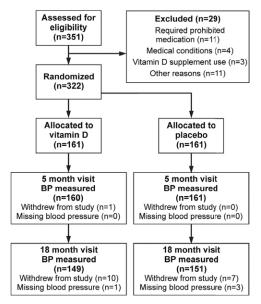


Figure 1. Flowchart showing the number of participants screened, excluded, randomized and with blood pressure (BP) measurements up to 18 months.

 $25(OH)D_3$. BP and pulse rate were measured at randomization (0 month) and then 5 and 18 months later using an Omron T9P oscillometric device on 3 occasions 5 minutes apart, above the cubital fossa, while sitting. This device is the same as Omron 705IT, which has been validated according to the protocols of the US Association for the Advancement of Medical Instrumentation, the British Hypertension Society, and the European Society of Hypertension,^{34,35} and which

Variable	Vitamin D (n=161)*	Placebo (n=161)*
Age	47.4 (9.6)	47.8 (9.8)
Female sex, %	75%	75%
Ethnicity, † %		
European	96%	93%
Polynesian	4%	5%
Asian/Other	3%	5%
Cigarette smoking, %		
Current smoker	4%	7%
Ex-smoker	22%	26%
Never smoked	74%	67%
Vitamin D supplements (≤400 IU/d), $\%$	8%	3%
Diabetes mellitus, %	2%	1%
Weight, kg	76.6 (14.7)	78.0 (15.3)
Body mass index, kg/m ²	27.0 (4.8)	27.5 (4.9)
Blood pressure, mm Hg		
Systolic	123.4 (14.2)	122.6 (12.6)
Diastolic	76.3 (9.5)	75.6 (9.1)
Pulse rate, per minute	68.6 (11.7)	66.3 (8.5)
25-Hydroxyvitamin D3, nmol/L	73.1 (22.3)	71.1 (21.9)
Calcium, mmol/L	2.3 (0.1)	2.3 (0.1)

* Mean (SD) unless otherwise indicated.

†Total >100% as based on ethnic groups in New Zealand Census, where participants could identify with >1 ethnic group.

	Vitamin D			Placebo	Change From Baseline	
Months After Baseline	n	25(OH)D ₃ , n Mean (SD) n		25(OH)D ₃ , Mean (SD)	Vitamin D Minus Placebo 25(0H)D ₃ , Mean (95% Cl); <i>P</i> <0.0001	
Baseline	161	73 (22)	161	71 (22)		
2	160	129 (28)	160	53 (20)	74 (70, 78)	
6	160	118 (29)	161	57 (23)	60 (55, 65)	
12	153	126 (30)	157	72 (23)	53 (48, 57)	
18	150	124 (27)	154	56 (22)	65 (60, 71)	

Table 2. Mean (SD) Serum 25-Hydroxyvitamin D_3 (nmol/L) at Baseline, and Follow-Up at 2, 6, 12, and 18 Months by Study Group

25(OH)D, indicates 25-hydroxyvitamin D,.

itself has been directly validated.³⁶ The average of the 2 closest BP measures at each visit was used in data analyses.

Laboratory Methods

Plasma calcium (corrected for albumin) was measured in real time to monitor for hypercalcemia (Abbott c8000 analyzer; Abbott Laboratories). Plasma aliquots were stored frozen at -80° C and then batched for each participant for the measurement of 25(OH)D₃ by liquid chromatography–tandem mass spectrometry (ABSciex API 4000) at the end of the study.

Analysis

Based on BP data collected from European participants aged 20 to 60 years in a study in Auckland,³⁷ we calculated that a sample of 150 in each comparison group would have 80% power to detect a decrease of 6 mmHg in systolic BP and 3 mmHg in diastolic BP (2-tail significance=0.05). Twenty-two participants (12 allocated to vitamin D₃ and 10 to placebo) either withdrew from treatment or the study before the 18-month interview. Data were analyzed using SAS (version 9.3), with *t* tests for univariate comparisons. The treatment group differences in change over time of $25(OH)D_3$ levels were tested using a general linear model with repeated time incorporated using an unstructured correlation structure. RevMan was used to summarize our results with those from similar previous randomized controlled trials of vitamin D supplementation using a random-effects model with inverse variance weighting of studies.³⁸

Results

Figure 1 shows the numbers of participants recruited and who had BP measurements to 18 months of follow-up. There were

322 eligible participants (out of 351 assessed) who were randomized to vitamin D treatment (n=161) or placebo (n=161). Of these, 294 (91%) completed the study treatment and followup; however, 4 of these participants (1 vitamin D, 3 placebo) did not have BP measurements collected at 18 months. Of the 28 participants who withdrew, 18 (6%) withdrew completely (11 vitamin D, 7 placebo), and 10 (3%) withdrew from treatment (2 vitamin D, 8 placebo) but completed the 18-month followup including the collection of BP measurements at 18 months. Thus, BP measurements were collected at 18 months' follow-up from 300 (93%) participants (149 vitamin D, 151 placebo).

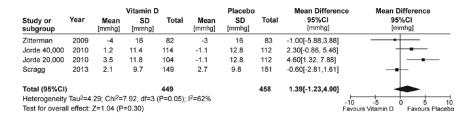
Baseline characteristics for the vitamin D and placebo groups are shown in Table 1. The mean age of the total sample was 47.6 (SD, 9.7) years and ranged from 18 to 67 years in each treatment group; 75% were women; and 94% were of European (white) ancestry. Few participants were current smokers (5%); mean BP was in the normal range for each comparison group; and mean 25(OH)D concentration was 72 nmol/L for both groups combined. Fourteen participants randomized to vitamin D and 5 to placebo were taking vitamin D supplements at baseline (range, 2.5–400 IU per day).

Table 2 shows the change in $25(OH)D_3$ concentration throughout the 18-month follow-up period and a test for the difference in change from baseline by treatment group. In the vitamin D group, mean $25(OH)D_3$ was 129 nmol/L at 2 months

Variable		Change From Baseline Vitamin D Minus Placebo,				
Months After Baseline	Vitamin D, Mean (SD)	Placebo, Mean (SD)	Mean (95% CI)	P Value		
Systolic blood pressure, mr	n Hg					
Baseline	123.4 (14.2)	122.6 (12.6)				
5	124.7 (13.7)	126.1 (12.9)	-2.3 (-4.3 to -0.3)	0.021		
18	125.7 (13.2)	125.2 (14,1)	-0.6 (-2.8 to 1.6)	0.61		
Diastolic blood pressure, m	m Hg					
Baseline	76.3 (9.5)	75.6 (9.1)				
5	77.9 (9.1)	78.4 (8.8)	-1.2 (-2.7 to 0.3)	0.11		
18	78.9 (8.8)	77.5 (9.0)	0.5 (-1.1 to 2.2)	0.53		
Pulse, per minute						
Baseline	68.6 (11.7)	66.3 (8.5)				
5	70.1 (11.6)	69.1 (9.7)	-1.4 (-3.2 to 0.4)	0.12		
18	69.9 (11.4)	68.4 (9.4)	-1.3 (-3.1 to 0.6)	0.18		

Table 3. Mean (SD) Blood Pressure and Pulse Rate at Baseline and Follow-Up at 5 and 18 Months by Study Group

Number of participants (vitamin D/placebo): baseline, 161/161; 5 mo, 160/161; 18 mo, 149/151. Cl indicates confidence interval.

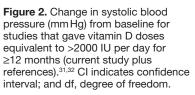


and remained ≈120 nmol/ L for the remainder of the followup period. In the placebo group, mean 25(OH)D showed the expected seasonal pattern, with declines at 2 and 6 months, which coincided with late Autumn to early Spring (May to October), followed by an increase to 72 nmol/L at 12 months in late Summer to early Autumn (February to April), which was similar to those at baseline, followed by another decline to 56 nmol/L at 18 months in late Winter to early Spring (August to October). At all time periods, the mean change from baseline was >50 nmol/L for the vitamin D group compared with placebo, especially for the blood collections at 6 and 18 months, the periods closest to the collection of BP measurements at 5 and 18 months, when the vitamin D group was 60 to 65 nmol/L higher than the placebo group. Mean (SD) adjusted plasma calcium concentration was 2.1 (0.1) mmol/L in both treatment groups at all measurement time points, indicating that it was not affected by vitamin D supplementation dose.

Mean BP and pulse rate at baseline, and at 5 and 18 months' follow-up are shown in Table 3. Systolic BP decreased more from baseline in the vitamin D than in the placebo group at 5 months (-2.3 mmHg; P=0.021), but not at 18 months (-0.6 mmHg; P=0.61). For diastolic BP, there was also a small decrease in the vitamin D group at 5 months, but this change from baseline was not significant (-1.2 mmHg; P=0.11), and mean changes were similar at 18 months (P=0.53). The change in pulse rate from baseline was similar for the vitamin D and placebo groups at 5 months (P=0.12) and at 18 months (P=0.18). Although statistical power was limited, there were no significant differences in BP and pulse rate when these analyses were repeated for participants with baseline 25(OH) D₃ <50 nmol/L (n=20 for vitamin D and 25 for placebo) or for those with baseline BP >140/90 mm Hg (n=27 for vitamin D and 21 for placebo).

Discussion

We have shown in a study of 322 healthy adults, who on average were normotensive at baseline, that high-dose vitamin D supplementation for 18 months does not lower either systolic or diastolic BP or pulse rate. The isolated decrease in systolic BP among the vitamin D group at 5 months' follow-up is most likely a chance finding, because this small difference was not observed at 18 months (Table 3), although we cannot rule out



a short-term true effect over several months during winter when the 25(OH)D₃ difference (74 nmol/L) between comparison groups was highest (Table 2). These results confirm previous studies of long-term supplementation (\geq 1 year), which have reported either no effect of vitamin D supplementation on BP^{14,15,28-32} or an increase in systolic BP in participants given 20000 IU per week.³² We think the latter is probably a chance finding because there was no change in systolic BP among participants given 40000 IU per week.³²

Our study has some advantages compared with previous studies of long-term supplementation. Our comparison groups (\approx 150) are larger than all previous studies aside from the Women's Health Initiative study, which measured BP in 36282 women >7 years.²⁹ Baseline means and SDs for systolic BP in our study (Table 3) indicate that our comparison samples measured at 18 months (n=149 and 151) had 90% power to detect a 5 mm Hg difference. It is possible that larger studies are required because BP varies only by 2 to 3 mm Hg across the 25(OH)D distribution in the general population,³⁹ and small BP reductions of this size are important at a population level because they would produce a 10% to 15% reduction in cardiovascular mortality.⁴⁰

Furthermore, we gave a vitamin D dose that was high enough to keep $25(OH)D_2$ levels >100 nmol/L in the treatment group throughout the 18-month follow-up period (Table 2). After the first 2 months, when 200000 IU was given monthly, our monthly dose of 100000 for the remainder of the study was equivalent to ≈3300 IU per day. Although some previous studies have given a much lower dose of only 400 IU per day to some or all of their participants,^{27,31} which could explain their negative findings, other studies have given doses equivalent to or higher than in our study and also did not observe a beneficial effect from vitamin D.31,32 The latter 2 studies gave vitamin D doses equivalent to 3320 IU per day³¹ and either 20000 or 40000 IU per week (≈2855 or ≈5710 IU per day, respectively).³² When their results are combined with our findings,³⁸ the summary effects from vitamin D supplementation and placebo were similar for both systolic and diastolic BP (Figures 2 and 3). Thus, the collective evidence indicates that long-term high-dose vitamin D supplementation does not lower BP.

However, our study does have some limitations, which could explain the lack of an effect from vitamin D supplementation

Study or subgroup	Year	Mean [mmhg]	Vitamin D SD [mmhg]	Total	Mean [mmhg]	Placebo SD [mmhg]	Total	Mean Difference 95%Cl [mmhg]	Mean Difference 95%Cl [mmhg]
Zitterman	2009	-3	9	82	-3	10	83	0.00[-2.90, 2.90]	
Jorde 40,000	2010	1	7.4	114	0.2	8.3	112	0.80[-1.25, 2.85]	- -
Jorde 20,000	2010	1	8.3	104	0.2	8.3	112	0.80[-1.42, 3.02]	_ + •
Scragg	2013	2.5	7.2	149	2	7.4	151	0.50[-1.15, 2.15]	– –
Total (95%CI))			449			458	0.58[-0.46, 1.62]	•
Heterogeneity Test for overal			, ,	P=0.97);	l ² =0%			10 Favo	-5 0 5 10 urs Vitamin D Favours Placebo

Figure 3. Change in diastolic blood pressure (mm Hg) from baseline for studies that gave vitamin D doses equivalent to >2000 IU per day for ≥12 months: current study plus references.^{31,32} Cl indicates confidence interval; and df, degree of freedom. on BP and pulse rate. The mean baseline $25(OH)D_3$ level of our participants was high (72 nmol/L), with only 45 out of 322 being <50 nmol/L. Thus, our participants were relatively vitamin D–sufficient, and our study sample did not have enough power to detect any beneficial effect among people with vitamin D deficiency. Against this, previous studies of participants with mean baseline levels less than half of ours (eg, 30^{31} and 33 nmol/L¹⁴) have given doses of vitamin D high enough to increase mean $25(OH)D_3$ levels by >40 nmol/L without observing any beneficial effect on BP.

The mean baseline BP levels in our participants was in the normal range (Table 3), with only 48 participants having a baseline BP >140/90 mm Hg. This could be a further explanation for the lack of an effect in our study. It is much more difficult to decrease BP in people with normotension compared with those who have elevated BPs. This is a weakness that also applies to previous studies, where nearly all had mean baseline BP levels only a little higher than a recent US defined cut-off for normal (120/80 mmHg).⁴¹ However, a US study that had a mean baseline systolic BP of 131 mm Hg28 and a Scottish study whose participants had a mean baseline BP of 163/78 mm Hg15 also did not show any effect of long-term vitamin D supplementation on BP, suggesting that vitamin D may not lower BP even in people with hypertension. We also may have missed observing a beneficial effect from vitamin D by measuring office BP rather than ambulatory 24-hour BP. However, previous studies have failed to detect a differential effect of vitamin D on either BP measure.^{13,15}

All previous long-term supplementation studies,^{14,15,28-32} including our own, have enrolled mainly participants of European ancestry (ie, white race). It is possible that vitamin D could lower BP in other specific race/ethnic groups, as observed in an Iranian study that supplemented with fortified yoghurt for 12 weeks²³ and in a recent study of blacks supplemented for 3 months.²⁷ However, other short-term studies of nonwhite populations found no effect of vitamin D on BP, although this could be a result of their low statistical power because of their small sample sizes (n≤100).^{10,21,25}

In summary, we have found that long-term vitamin D supplementation, which increased mean serum 25(OH)D concentrations >100 nmol/L for 18 months, had no effect on systolic or diastolic BP. These results, when combined with other studies that gave similarly high vitamin D doses for 12 months, indicate that high-dose long-term vitamin D supplementation does not lower BP in predominantly white, healthy adults without severe vitamin D deficiency. Beneficial BP-lowering effects cannot be ruled out for other populations. Future randomized controlled trials should study people with low vitamin D levels and high BP before it can be concluded that vitamin D supplementation has no effect on BP.

Perspectives

In this randomized, placebo-controlled trial, vitamin D_3 supplementation given in high doses for 18 months did not lower BP. No beneficial effect of vitamin D on BP was seen when these results were combined with those from previous studies of high-dose vitamin D supplementation. These findings suggest that vitamin D does not lower BP in predominantly white, healthy adults, although beneficial effects cannot be ruled out for other populations.

Acknowledgments

The study was funded by the Health Research Council of New Zealand. We thank the participants for their involvement; Research Assistants Karina Barney, BSc, Penelope Fleming, RN, Sarah Godfrey, RN, and Kelly Watson, MA, for recruitment and follow-up of participants; Database Manager Monica Johnstone, BSc; John Lewis, PhD, Peter Elder, PhD, and other staff from Canterbury Health Laboratories for 25-hydroxyvitamin D_3 and plasma calcium measurements; and the Data Monitoring Committee from the Health Research Council of New Zealand.

Sources of Funding

The study was funded by the Health Research Council of New Zealand (grant 09-302).

Disclosures

None.

References

- Zittermann A, Iodice S, Pilz S, Grant WB, Bagnardi V, Gandini S. Vitamin D deficiency and mortality risk in the general population: a meta-analysis of prospective cohort studies. *Am J Clin Nutr.* 2012;95:91–100.
- Wang L, Song Y, Manson JE, Pilz S, März W, Michaëlsson K, Lundqvist A, Jassal SK, Barrett-Connor E, Zhang C, Eaton CB, May HT, Anderson JL, Sesso HD. Circulating 25-hydroxy-vitamin D and risk of cardiovascular disease: a meta-analysis of prospective studies. *Circ Cardiovasc Qual Outcomes*. 2012;5:819–829.
- Burgaz A, Orsini N, Larsson SC, Wolk A. Blood 25-hydroxyvitamin D concentration and hypertension: a meta-analysis. J Hypertens. 2011;29:636–645.
- Institute of Medicine. Dietary Reference Intakes for Calcium and Vitamin D. Washington, DC: National Academies Press; 2011.
- Witham MD, Nadir MA, Struthers AD. Effect of vitamin D on blood pressure: a systematic review and meta-analysis. J Hypertens. 2009;27:1948–1954.
- Pittas AG, Chung M, Trikalinos T, Mitri J, Brendel M, Patel K, Lichtenstein AH, Lau J, Balk EM. Systematic review: vitamin D and cardiometabolic outcomes. *Ann Intern Med.* 2010;152:307–314.
- Vaidya A, Forman JP. Vitamin D and hypertension: current evidence and future directions. *Hypertension*. 2010;56:774–779.
- Geleijnse JM. Vitamin D and the prevention of hypertension and cardiovascular diseases: a review of the current evidence. *Am J Hypertens*. 2011;24:253–262.
- Vaidya A, Forman JP. Vitamin D and vascular disease: the current and future status of vitamin D therapy in hypertension and kidney disease. *Curr Hypertens Rep.* 2012;14:111–119.
- Pan WH, Wang CY, Li LA, Kao LS, Yeh SH. No significant effect of calcium and vitamin D supplementation on blood pressure and calcium metabolism in elderly Chinese. *Chin J Physiol*. 1993;36:85–94.
- Scragg R, Khaw KT, Murphy S. Effect of winter oral vitamin D3 supplementation on cardiovascular risk factors in elderly adults. *Eur J Clin Nutr*. 1995;49:640–646.
- Larsen T, Mose FH, Bech JN, Hansen AB, Pedersen EB. Effect of cholecalciferol supplementation during winter months in patients with hypertension: a randomized, placebo-controlled trial. *Am J Hypertens*. 2012;25:1215–1222.
- Witham MD, Dove FJ, Sugden JA, Doney AS, Struthers AD. The effect of vitamin D replacement on markers of vascular health in stroke patients: a randomised controlled trial. *Nutr Metab Cardiovasc Dis*. 2012;22:864–870.
- Wood AD, Secombes KR, Thies F, Aucott L, Black AJ, Mavroeidi A, Simpson WG, Fraser WD, Reid DM, Macdonald HM. Vitamin D3 supplementation has no effect on conventional cardiovascular risk factors: a parallel-group, double-blind, placebo-controlled RCT. *J Clin Endocrinol Metab.* 2012;97:3557–3568.
- Witham MD, Price RJ, Struthers AD, Donnan PT, Messow CM, Ford I, McMurdo ME. Cholecalciferol treatment to reduce blood pressure in older patients with isolated systolic hypertension: the VitDISH randomized controlled trial. *JAMA Intern Med.* 2013;173:1672–1679.
- Pfeifer M, Begerow B, Minne HW, Nachtigall D, Hansen C. Effects of a short-term vitamin D(3) and calcium supplementation on blood pressure and parathyroid hormone levels in elderly women. *J Clin Endocrinol Metab.* 2001;86:1633–1637.

- Schleithoff SS, Zittermann A, Tenderich G, Berthold HK, Stehle P, Koerfer R. Vitamin D supplementation improves cytokine profiles in patients with congestive heart failure: a double-blind, randomized, placebo-controlled trial. *Am J Clin Nutr.* 2006;83:754–759.
- Major GC, Alarie F, Doré J, Phouttama S, Tremblay A. Supplementation with calcium + vitamin D enhances the beneficial effect of weight loss on plasma lipid and lipoprotein concentrations. *Am J Clin Nutr.* 2007;85:54–59.
- Sugden JA, Davies JI, Witham MD, Morris AD, Struthers AD. Vitamin D improves endothelial function in patients with Type 2 diabetes mellitus and low vitamin D levels. *Diabet Med.* 2008;25:320–325.
- Jorde R, Figenschau Y. Supplementation with cholecalciferol does not improve glycaemic control in diabetic subjects with normal serum 25-hydroxyvitamin D levels. *Eur J Nutr.* 2009;48:349–354.
- Nagpal J, Pande JN, Bhartia A. A double-blind, randomized, placebocontrolled trial of the short-term effect of vitamin D3 supplementation on insulin sensitivity in apparently healthy, middle-aged, centrally obese men. *Diabet Med.* 2009;26:19–27.
- 22. Witham MD, Dove FJ, Dryburgh M, Sugden JA, Morris AD, Struthers AD. The effect of different doses of vitamin D(3) on markers of vascular health in patients with type 2 diabetes: a randomised controlled trial. *Diabetologia*. 2010;53:2112–2119.
- 23. Shab-Bidar S, Neyestani TR, Djazayery A, Eshraghian MR, Houshiarrad A, Gharavi A, Kalayi A, Shariatzadeh N, Zahedirad M, Khalaji N, Haidari H. Regular consumption of vitamin D-fortified yogurt drink (Doogh) improved endothelial biomarkers in subjects with type 2 diabetes: a randomized double-blind clinical trial. *BMC Med.* 2011;9:125.
- Gepner AD, Ramamurthy R, Krueger DC, Korcarz CE, Binkley N, Stein JH. A prospective randomized controlled trial of the effects of vitamin D supplementation on cardiovascular disease risk. *PLoS One*. 2012;7:e36617.
- Salehpour A, Shidfar F, Hosseinpanah F, Vafa M, Razaghi M, Hoshiarrad A, Gohari M. Vitamin D3 and the risk of CVD in overweight and obese women: a randomised controlled trial. *Br J Nutr.* 2012;108:1866–1873.
- Stricker H, Tosi Bianda F, Guidicelli-Nicolosi S, Limoni C, Colucci G. Effect of a single, oral, high-dose vitamin D supplementation on endothelial function in patients with peripheral arterial disease: a randomised controlled pilot study. *Eur J Vasc Endovasc Surg.* 2012;44:307–312.
- Forman JP, Scott JB, Ng K, Drake BF, Suarez EG, Hayden DL, Bennett GG, Chandler PD, Hollis BW, Emmons KM, Giovannucci EL, Fuchs CS, Chan AT. Effect of vitamin D supplementation on blood pressure in blacks. *Hypertension*. 2013;61:779–785.
- Orwoll ES, Oviatt S. Relationship of mineral metabolism and long-term calcium and cholecalciferol supplementation to blood pressure in normotensive men. *Am J Clin Nutr.* 1990;52:717–721.
- 29. Margolis KL, Ray RM, Van Horn L, Manson JE, Allison MA, Black HR, Beresford SA, Connelly SA, Curb JD, Grimm RH Jr, Kotchen TA, Kuller LH, Wassertheil-Smoller S, Thomson CA, Torner JC; Women's Health Initiative Investigators. Effect of calcium and vitamin D supplementation

on blood pressure: the Women's Health Initiative Randomized Trial. *Hypertension*. 2008;52:847–855.

- Daly RM, Nowson CA. Long-term effect of calcium-vitamin D(3) fortified milk on blood pressure and serum lipid concentrations in healthy older men. *Eur J Clin Nutr*. 2009;63:993–1000.
- Zittermann A, Frisch S, Berthold HK, Götting C, Kuhn J, Kleesiek K, Stehle P, Koertke H, Koerfer R. Vitamin D supplementation enhances the beneficial effects of weight loss on cardiovascular disease risk markers. *Am J Clin Nutr.* 2009;89:1321–1327.
- 32. Jorde R, Sneve M, Torjesen P, Figenschau Y. No improvement in cardiovascular risk factors in overweight and obese subjects after supplementation with vitamin D3 for 1 year. J Intern Med. 2010;267:462–472.
- Murdoch DR, Slow S, Chambers ST, Jennings LC, Stewart AW, Priest PC, Florkowski CM, Livesey JH, Camargo CA, Scragg R. Effect of vitamin D3 supplementation on upper respiratory tract infections in healthy adults: the VIDARIS randomized controlled trial. JAMA. 2012;308:1333–1339.
- Coleman A, Freeman P, Steel S, Shennan A. Validation of the Omron 705IT (HEM-759-E) oscillometric blood pressure monitoring device according to the British Hypertension Society protocol. *Blood Press Monit*. 2006;11:27–32.
- 35. El Assaad MA, Topouchian JA, Asmar RG. Evaluation of two devices for self-measurement of blood pressure according to the international protocol: the Omron M5-I and the Omron 705IT. *Blood Press Monit*. 2003;8:127–133.
- Brown MA, Roberts L, Davis G, Mangos G. Can we use the Omron T9P automated blood pressure monitor in pregnancy? *Hypertens Pregnancy*. 2011;30:188–193.
- 37. Sundborn G, Metcalf P, Scragg R, Schaaf D, Dyall L, Gentles D, Black P, Jackson R. Ethnic differences in the prevalence of new and known diabetes mellitus, impaired glucose tolerance, and impaired fasting glucose. Diabetes Heart and Health Survey (DHAH) 2002–2003, Auckland New Zealand. N Z Med J. 2007;120:U2607.
- Review Manager (RevMan), version 5.2. Copenhagen, Denmark: The Nordic Cochrane Centre, The Cochrane Collaboration; 2012.
- He JL, Scragg RK. Vitamin D, parathyroid hormone, and blood pressure in the National Health and Nutrition Examination Surveys. *Am J Hypertens*. 2011;24:911–917.
- Lewington S, Clarke R, Qizilbash N, Peto R, Collins R; Prospective Studies Collaboration. Age-specific relevance of usual blood pressure to vascular mortality: a meta-analysis of individual data for one million adults in 61 prospective studies. *Lancet*. 2002;360:1903–1913.
- 41. Chobanian AV, Bakris GL, Black HR, Cushman WC, Green LA, Izzo JL Jr, Jones DW, Materson BJ, Oparil S, Wright JT Jr, Roccella EJ; National Heart, Lung, and Blood Institute Joint National Committee on Prevention, Detection, Evaluation, and Treatment of High Blood Pressure; National High Blood Pressure Education Program Coordinating Committee. The Seventh Report of the Joint National Committee on Prevention, Detection, Evaluation, and Treatment of High Blood Pressure: the JNC 7 report. JAMA. 2003;289:2560–2572.

Novelty and Significance

What Is New?

 Previous randomized controlled studies of vitamin D supplementation and blood pressure have not given vitamin D for long periods (>1 year) and in sufficiently high doses (>2000 IU per day) to detect a beneficial effect.

What Is Relevant?

- Meta-analyses of observational studies show an inverse association between blood 25-hydroxyvitamin D concentrations and blood pressure.
- If the association is causal, vitamin D supplements could assist in the treatment of hypertension.

Summary

We found that long-term vitamin D supplementation, which increased mean 25-hydroxyvitamin D_3 concentration >100 nmol/L for 18 months, had no effect on systolic or diastolic blood pressure in predominantly white, healthy adults without severe vitamin D deficiency. Beneficial effects on blood pressure cannot be ruled out for other populations.





Long-Term High-Dose Vitamin D₃ Supplementation and Blood Pressure in Healthy Adults: A Randomized Controlled Trial

Robert Scragg, Sandy Slow, Alistair W. Stewart, Lance C. Jennings, Stephen T. Chambers, Patricia C. Priest, Christopher M. Florkowski, Carlos A. Camargo, Jr and David R. Murdoch

Hypertension. 2014;64:725-730; originally published online June 30, 2014; doi: 10.1161/HYPERTENSIONAHA.114.03466 Hypertension is published by the American Heart Association, 7272 Greenville Avenue, Dallas, TX 75231 Copyright © 2014 American Heart Association, Inc. All rights reserved. Print ISSN: 0194-911X. Online ISSN: 1524-4563

The online version of this article, along with updated information and services, is located on the World Wide Web at: http://hyper.ahajournals.org/content/64/4/725

Permissions: Requests for permissions to reproduce figures, tables, or portions of articles originally published in *Hypertension* can be obtained via RightsLink, a service of the Copyright Clearance Center, not the Editorial Office. Once the online version of the published article for which permission is being requested is located, click Request Permissions in the middle column of the Web page under Services. Further information about this process is available in the Permissions and Rights Question and Answer document.

Reprints: Information about reprints can be found online at: http://www.lww.com/reprints

Subscriptions: Information about subscribing to *Hypertension* is online at: http://hyper.ahajournals.org//subscriptions/